

Balance kit SAUTER CW · CW KFB



Illustration: series CW R without display device

Illustration: series CW KFN with display device

Balance kit with type approval for individual assembly of floor scales – suitable for use in harsh industrial environments with humid environmental conditions

# Features

- With SAUTER balance kits, individual weighing solutions can be put together, for example, individual balance manufacturing in industry, automotive manufacturing and agriculture. In this way, a wide range requirements in terms of dimensions, materials, combinations of peripheral devices etc. can be fulfilled. Especially suitable for the manufacturing of platform scales, funnel scales, silo scales, flush-mounted floor scales and other weighing devices. Area of use: Measuring mass as well as compressive force in harsh environments
- Details for weighing cells:
- Accuracy in accordance with OIML R60 C3
- CE and RoHS compliant
- Protection against dust and water splashes IP68/IP69K
- alloy steel
- 6-wire connection
- Nominal sensitivity: 2 mV/V

STANDAR	D				
666	666	666			
IP 67	IP 68	IP 69K	DMS	1 DAY	
2	1	1			
Model					

Junctionbox SAUTER CJ X467:

- Robust housing made of stainless steel with dust and spray protection IP67
- Note: Use the SAUTER CW R in combination with one of our display devices, for example, KFS-TM, YKV, CE HS

# Accessories

- Assembly of components, 350 kg to 1500 kg, KERN 965-413
- Assembly of components, 2900 kg to 6000 kg, KERN 965-415

Note: Powerful balances and efficient weighing systems which support you in your work, should be adapted to your individual requirements. Standard models are therefore not sufficient under some circumstances. For this reason we have special balance kits available for you, with or without display device, which you can use to create a tailor-made solution which is just right for you. In this way you can use the most varied platform sizes or individual weighing systems, e.g. within larger production plants, which match your requirements perfectly.

Model	Nominal load	Scope of delivery Load cells	Scope of delivery	
SAUTER	kg			
CW 1500R 1500		4 × CT 500-3Q1		
CW 3000R	3000	4 × CT 1000-3Q1	- 4 Distance CE P3012	
CW 4500R	4500	4 × CT 1500-3Q1	4 Adjustable feet CE RQ12	
CW 6000R	6000	4 × CT 2000-3Q1	T junction box 0j A407	
CW 9000R	9000	4 × CT 3000-3Q1	- 4 Distance CE P3015 - 4 Adjustable feet CE RQ35917 - 1 Junction box CJ X467	
CW 1500RKFN	1500	4 × CT 500-3Q1	- 1 Display device KFN-TM	
CW 3000RKFN	3000	4 × CT 1000-3Q1	- 4 Adjustable feet CE RQ12	
CW 4500RKFN	4500	4 × CT 1500-3Q1	- 4 Distance CE P3015	
CW 6000RKFN	6000	4 × CT 2000-3Q1	- 1 Junction box CJ X467	
CW 9000RKFN	9000	4 × CT 3000-3Q1	- 1 Display device KFN-TM - 4 Distance CE P3012 - 4 Adjustable feet CE RQ35917 - 1 Junction box CJ X467	

# **MEASURING TECHNOLOGY & TEST SERVICE 2023**

SAUTER PICTOGRAMS

required



```
Adjusting program (CAL):
For quick setting of the instrument's accuracy. External adjusting weight
```



Calibration block: Standard for adjusting or correcting the measuring device



## Peak hold function: Capturing a peak value within a measuring process

Scan mode: \_/\~ Continuous capture and display SCAN of measurements



# Push and Pull: The measuring device can capture

tension and compression forces



# Length measurement:

Captures the geometric dimensions of a test object or the movement during a test process



# Focus function:

Increases the measuring accuracy of a device within a defined measuring range



# Internal memory:

To save measurements in the device memory



# Data interface RS-232:

Bidirectional, for connection of printer and PC



# **Profibus:**

For transmitting data, e.g. between scales, measuring cells, controllers and peripheral devices over long distances. Suitable for safe, fast, fault-tolerant data transmission. Less susceptible to magnetic interference.



# Profinet:

Enables efficient data exchange between decentralised peripheral devices (balances, measuring cells, measuring instruments etc.) and a control unit (controller). Especially advantageous when exchanging complex measured values, device, diagnostic and process information. Savings potential through shorter commissioning times and device integration possible



# Data interface USB:

To connect the measuring instrument to a printer, PC or other peripheral devices



### Bluetooth\* data interface: To transfer data from the balance/

imlab

measuring instrument to a printer, PC or other peripherals

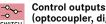


# WLAN data interface:

To transfer data from the balance/ measuring instrument to a printer, PC or other peripherals



# Data interface Infrared: To transfer data from the measuring instrument to a printer, PC or other peripheral devices

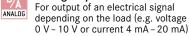


(optocoupler, digital I/O): SWITCH To connect relays, signal lamps, valves, etc.



Analogue interface: To connect a suitable peripheral device for analogue processing of the measurements

# Analog output:



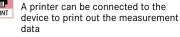
#### how Statistics:

Using the saved values, the device STATISTIC calculates statistical data, such as average value, standard deviation etc.



PC Software: To transfer the measurement data from the device to a PC

#### Printer: 님



**D** Network interface: For connecting the scale/measuring LAN instrument to an Ethernet network



## **KERN Communication Protocol (KCP):** It is a standardized interface command

set for KERN balances and other instruments, which allows retrieving and controlling all relevant parameters and functions of the device. KERN devices featuring KCP are thus easily integrated with computers, industrial controllers and other digital systems



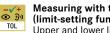
# GLP/ISO record keeping:

Of measurement data with date, time and serial number. Only with SAUTER printers



# Measuring units:

Weighing units can be switched to e.g. UNIT non-metric. Please refer to website for more details



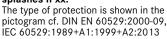
# Measuring with tolerance range (limit-setting function): Upper and lower limiting can be programmed individually. The process

is supported by an audible or visual signal, see the relevant model



🔘 www.imlab.eu - info@imlab.eu

Protection against dust and water splashes IPxx:



B

Rechargeable battery pack: Rechargeable set ACCU

→0+

ZERO

E

BATT

ZERO:

Resets the display to "0"

Battery operation:



# Plug-in power supply:

Ready for battery operation. The battery type is specified for each device

230V/50Hz in standard version for EU. On request GB, AUS or USA version available



# Integrated power supply unit: Integrated, 230V/50Hz in EU.

More standards e.g. GB, AUS or USA on request



# Motorised drive:

The mechanical movement is carried out by a electric motor



## Motorised drive:

The mechanical movement is carried out by a synchronous motor (stepper)



# Fast-Move:

The total length of travel can be covered by a single lever movement



# Verification possible:

Models with type approval for construction of verifiable systems



# DAkkS calibration possible:

The time required for DAkkS calibration is shown in days in the pictogram



## Factory calibration:

The time required for factory calibration is specified in the pictogram



# Package shipment:

The time required for internal shipping preparations is shown in days in the pictogram



() +33(0)3 20 55 19 11 () +32(0)16 73 55 72

# The time required for internal shipping preparations is shown in days in the pictogram

\*The Bluetooth® word mark and logos are registered trademarks owned by Bluetooth SIG, Inc. and any use of such marks by KERN & SOHN GmbH is under license. Othear trademarks and trade names are those of their respective owners.