MEASURING TECHNOLOGY & TEST SERVICE 2023

FORCE MEASUREMENT



Spring tester SAUTER SD-M





Manual test stand for tensile and compressive testing of springs, medium version up to 500 N

Features

- Spring tester for tension and compression tests
- Measuring device integrated in housing
- \cdot 1 Integrated thermal printer
- Digital length measuring unit SAUTER LA as standard:
- Manual zero adjustment possible
- Pre-length can be set manually
- Readout: 0,01 mm
- 10 memories to print out the results or to calculate average values
- Measuring with tolerance range (limit-setting function): Upper and lower limit adjustable, in pull and push direction. The process is supported by an audible and visual signal
- Peak load display (peak hold)
- Selectable measuring units: N, lbf, kgf

Technical data

- Measuring precision: 0,5 % of [Max]
- Maximum stroke length: 100 mm
- Maximum work zone: 100 mm
- Overall dimensions W×D×H
 235×300×620 mm
- Net weight approx. 22 kg

	STANDARD					OPTION
PEAK PISH/PILL SCALE STATISTIC PRINT 7ERO EASTMOVE 2 DAYS TOL +4 DAYS	_∿- ↓↑	THE MAN	-0+			ISO
TEAK FORMOLE SCALE STATISTIC FORMOTORE E DATS THE	PEAK PUSH/PULL	SCALE STATISTIC	PRINT ZERO	FAST-MOVE 2 DAYS	TOL	+4 DAYS
	Model	Measuring range				

Model	Measuring range	Readout	Option Factory calibration certificate
SAUTER	[Max] N	[d] N	KERN
SD 50N100	50	0,01	961-2610
SD 100N100	100	0,02	961-2610
SD 200N100*	200	0,05	961-2610
SD 500N100	500	0,1	961-2610
* ONLY WHILE	STOCKSLASTI		
	imLab 🧔 www.imlab.eu - info@imla	ab.eu 🛛 📞 🕕 +33(0)3 20 55	5 19 11 🌔 +32(0)16 73 55 72

MEASURING TECHNOLOGY & TEST SERVICE 2023

SAUTER PICTOGRAMS

required



```
Adjusting program (CAL):
For quick setting of the instrument's accuracy. External adjusting weight
```



Calibration block: Standard for adjusting or correcting the measuring device



Peak hold function: Capturing a peak value within a measuring process

Scan mode: _/\~ Continuous capture and display SCAN of measurements



Push and Pull: The measuring device can capture

tension and compression forces



Length measurement:

Captures the geometric dimensions of a test object or the movement during a test process



Focus function:

Increases the measuring accuracy of a device within a defined measuring range



Internal memory:

To save measurements in the device memory



Data interface RS-232:

Bidirectional, for connection of printer and PC



Profibus:

For transmitting data, e.g. between scales, measuring cells, controllers and peripheral devices over long distances. Suitable for safe, fast, fault-tolerant data transmission. Less susceptible to magnetic interference.



Profinet:

Enables efficient data exchange between decentralised peripheral devices (balances, measuring cells, measuring instruments etc.) and a control unit (controller). Especially advantageous when exchanging complex measured values, device, diagnostic and process information. Savings potential through shorter commissioning times and device integration possible



Data interface USB:

To connect the measuring instrument to a printer, PC or other peripheral devices



Bluetooth* data interface: To transfer data from the balance/

imlab

measuring instrument to a printer, PC or other peripherals

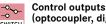


WLAN data interface:

To transfer data from the balance/ measuring instrument to a printer, PC or other peripherals



Data interface Infrared: To transfer data from the measuring instrument to a printer, PC or other peripheral devices

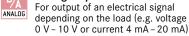


(optocoupler, digital I/O): SWITCH To connect relays, signal lamps, valves, etc.



Analogue interface: To connect a suitable peripheral device for analogue processing of the measurements

Analog output:



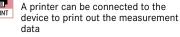
how Statistics:

Using the saved values, the device STATISTIC calculates statistical data, such as average value, standard deviation etc.



PC Software: To transfer the measurement data from the device to a PC

Printer: 님



D Network interface: For connecting the scale/measuring LAN instrument to an Ethernet network



KERN Communication Protocol (KCP): It is a standardized interface command

set for KERN balances and other instruments, which allows retrieving and controlling all relevant parameters and functions of the device. KERN devices featuring KCP are thus easily integrated with computers, industrial controllers and other digital systems



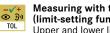
GLP/ISO record keeping:

Of measurement data with date, time and serial number. Only with SAUTER printers



Measuring units:

Weighing units can be switched to e.g. UNIT non-metric. Please refer to website for more details



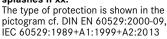
Measuring with tolerance range (limit-setting function): Upper and lower limiting can be programmed individually. The process

is supported by an audible or visual signal, see the relevant model



🔘 www.imlab.eu - info@imlab.eu

Protection against dust and water splashes IPxx:



B

Rechargeable battery pack: Rechargeable set ACCU

→0+

ZERO

E

BATT

ZERO:

Resets the display to "0"

Battery operation:



Plug-in power supply:

Ready for battery operation. The battery type is specified for each device

230V/50Hz in standard version for EU. On request GB, AUS or USA version available



Integrated power supply unit: Integrated, 230V/50Hz in EU.

More standards e.g. GB, AUS or USA on request



Motorised drive:

The mechanical movement is carried out by a electric motor



Motorised drive:

The mechanical movement is carried out by a synchronous motor (stepper)



Fast-Move:

The total length of travel can be covered by a single lever movement



Verification possible:

Models with type approval for construction of verifiable systems



DAkkS calibration possible:

The time required for DAkkS calibration is shown in days in the pictogram



Factory calibration:

The time required for factory calibration is specified in the pictogram



Package shipment:

The time required for internal shipping preparations is shown in days in the pictogram



() +33(0)3 20 55 19 11 () +32(0)16 73 55 72

The time required for internal shipping preparations is shown in days in the pictogram

*The Bluetooth® word mark and logos are registered trademarks owned by Bluetooth SIG, Inc. and any use of such marks by KERN & SOHN GmbH is under license. Othear trademarks and trade names are those of their respective owners.